

Hardwire Power Adaptor



24V / 150W

Part # 951009

Job Information Fill out project deitails for this product below				
Project		Location		
Contact		Date		
Product Number		Fixture Type		

A 150 W constant voltage hardwire power adapter. Accommodates either 100 - 240 VAC or 277 VAC power sources.




KEY FEATURES & BENEFITS

- Universal AC input / full range (up to 280 VAC)
- IP65/IP67 level
- Built-in-active PFC function
- Protections: Short circuit / Overload / Over voltage
- Cooling by free air convection

- OCP point adjustable through output cable or internal potential meter
- Compliance to worldwide safety regulations for lighting
- Low cost, high reliability

OVERVIEW

ELECTRICAL COMPONENTS





Omnify Hardwire Power Adaptor

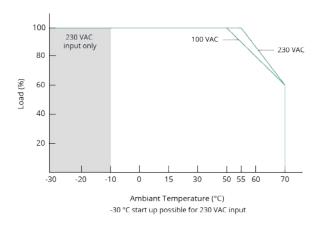




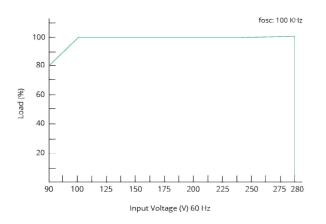
24V / 150W

Part # 951009

DERATING CURVE



STATIC CHARACTERISTICS



SPECIFICATIONS

Input			
Voltage Range	100 ~ 240 / 277 VAC		
Frequency Range	47 ~ 63 Hz		
Power Factor	PF 0.95 / 230 VAC; PF 0.98 / 115 VAC at full load and rated output voltage; PF 0.9 at 75 \sim 100% load		
Efficiency	> 88%		
AC Current	IEC320 C13/C14 • 10A/250V, 65°C Class I • UL approved		
Inrush Current (Typ.)	Cold start 65 A / 230 VAC		
Leakage Current	< 1 mA / 240 VAC		
Output			
DC Voltage	100 ~ 240 / 277 VAC		
Power	47 ~ 63 Hz		
Constant Current Region ²	PF 0.95 / 230 VAC; PF 0.98 / 115 VAC at full load and rated output voltage; PF 0.9 at 75 \sim 100% load		
Rated Current	> 88%		
Rated Power	IEC320 C13/C14 • 10A/250V, 65°C Class I • UL approved		
Ripple and Noise 3	Cold start 65 A / 230 VAC		
Voltage Adj Range ⁴	9 ~ 13 V		
Current Adj Range (adjustable by internal potential meter / output cable)	5.5 ~ 11 A		
Voltage Tolerance 5	± 2%		
Line Regulation	± .5%		
Load Regulation	± 1%		
Setup, Rise Time	3000 ms, 80 ms at full load 230 VAC / 115 VAC		
Hold Up Time (Typ.)	50 ms / 230 VAC; 16 ms / 115 VAC at full load		



Hardwire Power Adaptor





24V / 150W

Part # 951009

Protection	
Over Current ⁶	95 ~ 108%
Short Circuit 7	Hiccup mode, recovers automatically after fault condition is removed
Over Voltage 8	13.8 V ~ 16.2 V
Over Temperature 8	100 °C ± 10 °C (RTH2)
Environment	
Operating Temperature9	-30 °C \sim +55 °C at full load; 70 °C at 60% load
Storage Temperature	-40 °C ~r+80 °C
Operating Humidity	20 ~ 95% RH non-condensing
Storage Humidity	10 ~ 95% RH
Temp. Coefficient	±.03% / °C (0 ~ +50 °C)
Vibration	$10\sim500$ Hz, 5G 12 minutes / 1 cycle, period for 72 minutes each along X, Y, Z axes
Withstanding Voltage	I/P-O/P: 3.75 kVAC; I/P-FG: 1.88 kVAC; O/P-FG: 0.5 kVAC
Isolation Resistance	I/P-O/P, I/P-FG, O/P-FG: 100 M Ohms / 500 VDC / 25°C / 70% RH
EMI Conduction & Radiation	Compliance to EN55015, EN55022 (CISPR22) Class B
Harmonic Current	Compliance to EN61000-3-2 Class C (75% load) ; EN61000-3-3
EMS Immunity	IEC320 C13/C14 • 10A/250V, 65°C Class I • UL approved
Certifications 10	UL1012; EN61347-1, EN61347-2-13 independent; UL60950-1, TUV EN60950-1 (TBD)
Dimensions	$8^{3/4"}$ (222 mm) L x 2 $^{11/16"}$ (68 mm) W x 1 $^{17/32"}$ (39 mm) H
Additional	
Mean Time Between Failures	> 303 700 hours MIL-HDBK-217F (25 °C)
Packaging	1.0 Kg; 12 pcs / 13 Kg / 0.49 ft3 (CLG-150-A/B); 1 Kg; 12 pcs / 13 K / 0.96 ft3 (CLG-150-C)

NOTES

- 1. Derating may be needed under low input voltages. Please check the derating curve for more details
- 2. Constant current operation region is within 75% ~100% rated output voltage. This is the suitable operation region for LED related applications, but please reconfirm special electrical requirements for
- 3. Ripple & noise are measured at 20 MHz of bandwidth by using a 12" twisted pair-wire terminated with a 0.1uf & 47uf parallel capacitor



Omnify Hardwire Power Adaptor





24V / 150W

Part # 951009

NOTES

- 4. Type A and type C only
- 5. Tolerance: includes set up tolerance, line regulation and load regulation
- 6. Constant current operation region is within 75% ~100% rated output voltage. This is the suitable operation region for LED related applications, but please reconfirm special electrical requirements for some specific system design. Protection Type: Constant current limiting, recovers automatically after fault condition is removed
- 7. Refer to OLP characteristics
- 8. Protection Type: Shut down o/p voltage, re-power on to recover
- 9. Refer to derating curve
- 10. Safety and EMC design refer to EN60598-1, subject 8750(UL), CNS15233, GB7000.1, FCC part 18
- · Recommended load: 90%
- Omnify strives to maintain tight control over specification factors. However, specifications are subject to change on rare occasion. These changes may not be reflected here8 Protection Type: Shut down o/p voltage, re-power on to recover

WIRING EXAMPLE

